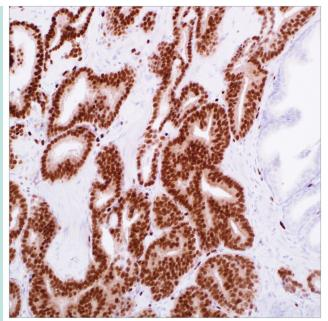
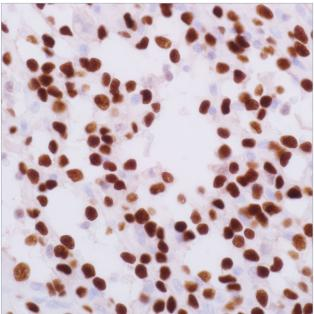
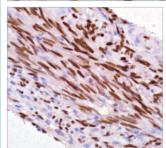
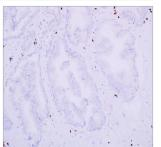
## Spotlight on:

# **ERG (EP111)**

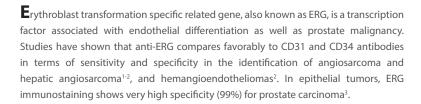












#### **Benefits of ERG:**

- · In vitro diagnostic
- Nuclear visualization
- ERG protein expression is more specific than AMACR (P504s) staining for prostate carcinoma.<sup>3</sup>
- The Kim et al paper concludes that "the present study demonstrated a superiority with ERG immunostaining and indicated that ERG is a promising panendothelial marker that might help pathologists increase LVI detection and decrease interobserver variability in LVI diagnosis".<sup>4</sup>
- ERG transcription factor is a preferred option to the cytoplasmic/membranous CD31 and CD34 for labeling both hemangiomas and lymphangiomas.<sup>5</sup>
- ERG has the sensitivity of a rabbit antibody with the specificity and cleanliness of a monoclonal antibody for a strong signal to noise ratio.

#### **References:**

- 1. Sullivan HC, et al. J Clin Pathol. 2015; 68:44-50
- 2. Requena L, et al. JAMA Dermatol. 2013; 149:459-65
- 3. Tomlins SA, et al. Arch Pathol Lab Med. 2012; 136:935-46
- 4. Kim S, et al. Korean J Pathol. 2013;47:355-64
- 5. Miettinen M, et al. Am J Surg Pathol. 2011; 35:432-41

#### **Photo Information:**

*Top:* Prostatic acinar carcinoma is stained positively by ERG antibody in a nuclear pattern. Note on the right, the low grade prostate intraepithelial neoplasia is completely negative for ERG.

*Center:* ERG antibody shows a nuclear staining in hepatic hemangioendothelioma. *Bottom-left:* Kaposi sarcoma cells are highlighted by the ERG monoclonal antibody in a nuclear reaction.

**Bottom-right:** Prostate hyperplasia shows no staining by ERG antibody. Note in the background, endothelial cells are stained positive as internal positive control.

### **Ordering Information:**

Volume Part No.	Volume Part No.
0.1 ml, concentrate434R-14	1 ml, prediluted
0.5 ml, concentrate434R-15	7 ml, prediluted
1 ml, concentrate434R-16	Positive control slides



Toll-Free: 800.665.7284 Direct: 916.746.8900 service@cellmarque.com www.cellmarque.com